Permit to Alter Case Report Consent Calendar

HEARING DATE: AUGUST 7, 2013

1650 Mission St. Suite 400 San Francisco, CA 94103-2479

Reception: 415.558.6378

Fax:

415.558.6409

Planning Information: 415.558.6377

Filing Date: March 6, 2013

Case No.: 2013.0247H

Project Address: 500 Sutter Street

Conservation District: Kearny-Market-Mason-Sutter Conservation District
Category: Category I (Significant) – Physician's Building

Zoning: C-3-R (Downtown Retail) District

80-130-F Height and Bulk District

Block/Lot: 0284/004

Applicant: Flynn Rosenthal

FME Architecture + Design 500 Montgomery Street San Francisco, CA 94111

Staff Contact Lily Yegazu - (415) 575-9076

lily.yegazu@sfgov.org

Reviewed By Tim Frye - (415) 558-6625

tim.frye@sfgov.org

PROPERTY DESCRIPTION

Historically known as the Physician's Building, the subject building is a Category I (Significant) Building located within the Kearny-Market-Mason-Sutter (KMMS) Conservation District and the C-3-R (Downtown Retail) Zoning and the 80-130-F Height and Bulk Districts.

Constructed in 1914 the Physician's Building is the last of the distinctive U-plan office buildings designed by Frederick Meyer. Located at the northwest corner of Powell and Sutter Streets, the subject building is a 9-story structure with terra cotta decorated stringcourse and dentils separating the base from the shaft. The richly ornamented building has a three-part vertical composition with glazed storefronts at the base and a two-story arcaded capital. Above the altered ground floor, the brick shaft is characterized by vertical terra cotta bands of paired windows and double hung wood sash. A second ornamented string course separates the 7th and 8th stories with the 8th story comprised of an arcaded section below a richly ornamented projecting cornice. The top (9th) floor was a 1932 addition designed by Kent and Haas.

The Physician's Building is a major element in the cohesive groups along Powell Street, and makes a strong visual statement with its massing and textural detail. It has an important relationship to the group diagonally across the intersection, which include The Sir Francis Drake at 432 Powell and the two PG&E buildings at 445 and 447 Sutter Street.

PROJECT DESCRIPTION

The proposal is to install a roof mounted powered davit window washing and exterior maintenance purposes carriage and track system. Specifically, the scope of work will include:

- Extending the perimeter columns above the existing roof to provide support for the new system;
- Adding a new parapet wall behind the existing parapet wall, extending approximately 8" above the existing parapet height to conceal the new roof mounted structure.
- Extending the height of the existing 7 ½" parapet wall along the portion of the roof, where a decorative cornice is located, by a foot to a total height of 1'-7 ½" and align with the new parapet wall proposed.
- The existing composite shingles covering the decorative cornice will be replaced with a new galvanized sheet metal cap.
- Installing a new safety rail system behind the new (extended) parapet wall. The safety rail will have a height of approximately 3'-6" above the roof level (1'-9" above the new parapet wall) and will be painted Benjamin Moore Antique White (OC-83).
- The powered davit system will be installed beyond the safety rail and will have a maximum fixed height of 5′-6″.

OTHER ACTIONS REQUIRED

The proposed project will require a Building Permit.

COMPLIANCE WITH THE PLANNING CODE PROVISIONS

The proposed project is in compliance with all other provisions of the Planning Code.

APPLICABLE PRESERVATION STANDARDS

ARTICLE 11

Pursuant to Section 1110 of the Planning Code, unless delegated to the Planning Department Preservation Staff through the Minor Permit to Alter process pursuant to Section 1111.1 of the Planning Code, the Historic Preservation Commission is required to review any applications for the construction, alteration, removal, or demolition for Significant buildings, Contributory buildings, or any building within a Conservation District. In evaluating a request for a Permit to Alter, the Historic Preservation Commission must find that the proposed work is in compliance with the Secretary of the Interior's Standards for the Treatment of Historic Properties, Section 1111.6 of the Planning Code, as well as the designating Ordinance and any applicable guidelines, local interpretations, bulletins, related appendices, or other policies. These standards, in relevant part(s), are listed below:

(a) The proposed alteration shall be consistent with and appropriate for the effectuation of the purposes of this Article 11.

The proposed project is consistent with Article 11.

(b) For Significant Buildings/Properties - Categories I and II, and for Contributory Buildings - Categories III and IV, proposed alterations of structural elements and exterior features shall be consistent with the architectural character of the building, and shall comply with the following specific requirements:

- (1) The distinguishing original qualities or character of the building may not be damaged or destroyed. Any distinctive architectural feature which affects the overall appearance of the building shall not be removed or altered unless it is the only feasible means to protect the public safety.
 - The proposal is to extend and add to the existing parapet wall, immediately above the existing decorative cornice, a distinctive architectural feature on the primary elevation, in order to install a new motorized davit carriage and track system for window washing and building maintenance purposes. The proposed addition at the roof will be minimally visible from the street given the 9-story height of the existing building. In addition, the paint finish of the safety rail will be a tone that will visually blend in with the finish of the building and appear to fade at the roof level. Furthermore the existing composite shingles which are not historic fabric will be replaced with new flat seam metal roof system painted to match the finish of the cornice and tone of the terra cotta finish. The main window washing mechanism will not be visible unless in use as it would be folded and stowed away towards the center of the roof. As such, the distinguishing original character of the subject building will be retained including the overall appearance, finish, and visual characteristics of the building.
- (2) The integrity of distinctive stylistic features or examples of skilled craftsmanship that characterize a building shall be preserved.
 - The proposed project will retain all distinctive materials, features, and finishes as well as construction techniques and examples of craftsmanship that characterize the subject building. The proposed parapet and equipment additions will be limited to the existing parapet and roof of the building, just above the decorative cornice of the building's 9th floor 1932 addition. The proposed work will not result in the removal of distinctive feature of the property and the distinctive features, finishes and craftsmanship that characterize the property will be retained.
- (3) Distinctive architectural features which are to be retained pursuant to Paragraph (1) but which are deteriorated shall be repaired rather than replaced, whenever possible. In the event replacement is necessary, the new material shall match the material being replaced in composition, design, color, texture and other visual qualities. Repair or replacement of missing architectural features shall be based on accurate duplication of features, substantiated by historic, physical or photographic evidence, if available, rather than on conjectural designs or the availability of different architectural elements from other buildings or structures. Replacement of non-visible structural elements need not match or duplicate the material being replaced.
 - The parapet extension will be clad with panelized metal modules that will extend the full height of the new parapet to avoid any horizontal joints. The panels and the flat seam metal roof replacing the composite shingles on the roof of the cornice will be finished with a paint finish closely matching the existing cornice and terra cotta finish of the building in color. The safety rail beyond the new parapet will be finished with a lighter paint color (Benjamin Moore Antique White, OC-83) to minimize its visibility from the public right of way. No historic fabric and/or element of the building are proposed to be repaired or replaced as part of the proposal.
- (4) Contemporary design of alterations is permitted, provided that such alterations do not destroy significant exterior architectural material and that such design is compatible with the size, scale, color, material and character of the building and its surroundings.

The proposed metal panel units of the new parapet, safety railing and window washing equipment are of contemporary materials that would provide means of maintaining the building. The proposed addition is limited to the parapet and roof above the existing cornice and will not destroy existing historic fabric including the decorative cornice and terra cotta finish. The proposed addition will be compatible with the size, scale, color, material and character of the building and will be minimally visible from the public right-of-ways.

(5) In the case of Significant Buildings - Category I, any additions to height of the building (including addition of mechanical equipment) shall be limited to one-story above the height of the existing roof, shall be compatible with the scale and character of the building, and shall in no event cover more than 75 percent of the roof area.

The proposed work comprised of the window washing equipment, safety rail and extension of the existing parapet will be less than one-story above the existing roof, will cover less than 75 percent (approximately 13.4% including existing penthouse structures) of the roof area and will use materials and design that is compatible with the scale and character of the historic building. In addition, the proposed paint finish is similar to and complimentary to the existing finish of the building including the decorative cornice and the terra cotta finish on the primary facades of the building. Furthermore, given the less than one-story height of the proposed addition, the new rooftop addition will be minimally visible from the public right-of-way.

THE SECRETARY OF THE INTERIOR'S STANDARDS

Rehabilitation is the act or process of making possible a compatible use for a property through repair, alterations, and additions while preserving those portions or features that convey its historical, cultural, or architectural values. The Rehabilitation Standards provide, in relevant part(s):

Standard 1: A property shall be used for its historic purpose or be placed in a new use that requires minimal change to the defining characteristics of the building and its site and environment.

The proposed project will not alter the historic purpose of the building and will retain the historic commercial use. The proposed project is limited to the addition of window washing and building maintenance equipment at the roof level including structural support provided by extending the existing parapet and columns of the building.

Standard 2: The historic character of a property shall be retained and preserved. The removal of historic materials or alteration of features and spaces that characterize a property shall be avoided.

The existing structure is a Category I – Significant building within the Kearny-Market-Mason-Sutter Conservation District. The proposed changes will be minimally visible from the public right-of-way, in that the new 42" high safety railing and window washing equipment will be located behind the newly extended parapet wall at the edges of the building. The new extended parapet wall will be finished with metal panel system that will have a paint finish closely matching the existing decorative cornice and terra cotta finish in tone. Furthermore, the main window washing structure will be folded and stored towards the center of the building, unless while in use to limit its view from the public right of way. As such, the existing character of the building and conservation district will be retained and preserved.

Standard 4: Changes to a property that have acquired historic significance in their own right will be retained and preserved.

The top (9th) floor is a 1932 addition by Kent and Haas and has acquired historic significance in its own right. The proposed addition will occur above this level without altering the historic finishes and detailing on the upper floor and cornice of the building except for the proposed addition of the window washing equipment and extension of the parapet to provide structural support and conceal the new equipment.

Standard 5: Distinctive features, finishes, and construction techniques or examples of fine craftsmanship that characterize a property will be preserved.

The distinctive features on the building will be retained and preserved. As proposed, the addition will be limited to the parapet and roof level of the building where examples of craftsmanship that characterize the property will not be impacted.

Standard 9: New additions, exterior alterations, or related new construction will not destroy historic materials and features that characterize the building. The new work will be differentiated from the old and will be compatible with the historic materials, features, size, scale and proportion, and massing to protect the integrity of the property and its environment.

The extended parapet wall, safety rails and window washing equipment will not destroy historic materials and features of the building. The metal panels covering the top of the cornice and parapet wall will have a paint finish matching the decorative cornice and terra cotta finish in tone. The safety rails will be painted a lighter shade (Benjamin Moore Antique White, OC-38) to limit its visibility. As such, the proposal incorporates a design, scale, and materials that are compatible with the building and conservation district. The proposed work would not impact spatial relationships that characterize the property as the addition is limited to less than one story in height on the roof of the building.

Standard 10: New additions and adjacent or related new construction shall be undertaken in such a manner that if removed in the future, the essential form and integrity of the historic property and its environment would be unimpaired.

Should any of the proposed work be removed in the future, the essential form and integrity of the building and conservation district would be unimpaired.

PUBLIC/NEIGHBORHOOD INPUT

The Department has received no public input on the project at the date of this report.

ISSUES & OTHER CONSIDERATIONS

None.

STAFF ANALYSIS

Based on the requirements of Article 11, Department has determined the following:

The proposal is the addition of powered window washing and building maintenance equipment at the roof level of the building. Specifically, the existing building columns and parapet walls will be extended to accommodate the new equipment structurally and also conceal the equipment from view.

As conditioned, the proposed work will not damage or destroy distinguishing original qualities or character of the subject building. Staff considered the proposed location, method of attachment, screening material, size and visibility in relation to the subject building and conservation district. Based on the requirements of Article 11 and the *Secretary of Interior's* Standards, staff has determined that the proposed work will not adversely affect the historic subject building or the special architectural and historic character of the Kearny-Market-Mason-Sutter District. As such, staff finds that the historic character of the building will be retained and preserved.

The new window washing equipment and safety rail would be concealed with the extension of the existing parapet walls. The parapet wall proposed to be altered is located on the portion of the building that was added in 1932 and would not disrupt the existing original cornice line. In addition, the proposed rooftop equipment and safety rail will be less than one storey in height and will cover less than 75% of the roof area (13.4% including existing penthouses) consistent with the requirements of Article 11.

Due to the 9-story height of the existing building, and adjacent buildings, as well as the choice of paint finish proposed, the new addition will be minimally visible from the public right-of-way. In conformance with the *Secretary's Standards*, the proposed vertical addition will be clearly differentiated but compatible with the scale and character of the building through use of compatible paint finish and contemporary cladding materials.

(1) Final design, including details and finish material samples of the proposed window washing equipment, safety rail and metal paneling on the roof shall be reviewed and approved by Department Preservation Staff.

ENVIRONMENTAL REVIEW STATUS

The Planning Department has determined that the proposed project is exempt from environmental review; pursuant to CEQA Guideline Section 15301 (Class 1 - Maintenance and Repair of Existing facility) because the project is a minor alteration of an existing structure and meets the *Secretary of the Interior's Standards*.

PLANNING DEPARTMENT RECOMMENDATION

Planning Department staff recommends APPROVAL WITH CONDITIONS of the proposed project as it

appears to meet the provisions of Article 11 of the Planning Code regarding Major Alteration to a Category I (Significant) Property and the Secretary of the Interior Standards for Rehabilitation.

1. Details of the attachment mechanisms for the window washing equipment, safety railing and parapet wall shall be provided. Details and finish samples of any work beyond the installation impacting any historic fabric are subject to review and approval prior to approval of the Building Permit by Planning Department staff.

ATTACHMENTS

- A. Draft Motion
- B. Parcel Map
- C. Sanborn Map
- D. Aerial Photo
- E. Zoning Map
- F. Site Photos
- G. Major Permit to Alter Application Packet submitted by Project Sponsor

LY: G:\Documents\PTA\500 Sutter St\2013.0247H.docx

МЕМО

Historic Preservation Commission Motion No. XXXX Permit to Alter

MAJOR ALTERATION

HEARING DATE: AUGUST 7, 2013

1650 Mission St. Suite 400 San Francisco, CA 94103-2479

Reception: 415.558.6378

Fax:

415.558.6409

Planning Information: 415.558.6377

Hearing Date: August 7, 2013
Filing Date: March 6, 2013
Case No.: 2013.0247H
Project Address: 500 Sutter Street

Category: Category I (Significant)
Zoning: C-3-R (Downtown-Retail)

80-130-F Height and Bulk District

Block/Lot: 0284/004

Applicant: Flynn Rosenthal

FME Architecture + Design 500 Montgomery Street San Francisco, CA 94111

Staff Contact Lily Yegazu - (415) 575-9076

lily.yegazu@sfgov.org

Reviewed By Tim Frye - (415) 558-6625

tim.frye@sfgov.org

ADOPTING FINDINGS FOR A PERMIT TO ALTER FOR MAJOR ALTERATIONS DETERMINED TO BE APPROPRIATE FOR AND CONSISTENT WITH THE PURPOSES OF ARTICLE 11, TO MEET THE SECRETARY OF THE INTERIOR'S STANDARDS FOR REHABILITATION, FOR THE CATEGORY I (SIGNIFICANT) PROPERTY LOCATED ON LOT 004 IN ASSESSOR'S BLOCK 0284. THE SUBJECT PROPERTY IS WITHIN A C-3-R (COMMERCIAL-RETAIL) ZONING DISTRICT AND AN 80-130-F HEIGHT AND BULK DISTRICT.

PREAMBLE

WHEREAS, on March 6, 2013, Flynn Rosenthal, FME Architecture + Design ("Applicant") filed an application with the San Francisco Planning Department ("Department") for a Permit to Alter for a rooftop addition. The subject building is located on Lot 004 in Assessor's Block 0284, a Category I (Significant) building historically known as the Physician's Building and locally designated under Article 11, Appendix A of the Planning Code. Specifically, the proposal is to install a roof mounted

Motion No. XXXX Hearing Date: August 7, 2013

powered davit window washing and exterior maintenance purposes carriage and track system.

WHEREAS, the Project was determined by the Department to be categorically exempt from environmental review. The Historic Preservation Commission (hereinafter "Commission") has reviewed and concurs with said determination.

WHEREAS, on August 7, 2013, the Commission conducted a duly noticed public hearing on Permit to Alter application No. 2013.0247H ("Project").

WHEREAS, in reviewing the application, the Commission has had available for its review and consideration case reports, plans, and other materials pertaining to the Project contained in the Department's case files, and has reviewed and heard testimony and received materials from interested parties during the public hearing on the Project.

MOVED, that the Commission hereby APPROVES WITH CONDITIONS the Permit to Alter, in conformance with the architectural plans dated March 6, 2013 and labeled Exhibit A on file in the docket for Case No. 2013.0247H based on the following findings:

CONDITIONS OF APPROVAL

Details of the attachment mechanisms for the window washing equipment, safety railing and parapet
wall shall be provided. Details and finish samples of any work beyond the installation impacting any
historic fabric are subject to review and approval prior to approval of the Building Permit by Planning
Department staff.

FINDINGS

Having reviewed all the materials identified in the recitals above and having heard oral testimony and arguments, this Commission finds, concludes, and determines as follows:

- 1. The above recitals are accurate and also constitute findings of the Commission.
- 2. Findings pursuant to Article 11:

The Commission has determined that the proposed work is compatible with the exterior character-defining features of the subject property and meets the requirements of Article 11 of the Planning Code:

- That the proposal will provide means of building maintenance;
- That the new addition will utilize materials with finishes that is compatible and complimentary to the existing finish of the building;
- That the proposal respects the character-defining features of the subject building;
- That the architectural character of the subject building will be maintained and that new elements will not affect the building's overall appearance;

SAN FRANCISCO
PLANNING DEPARTMENT

Motion No. XXXX CASE NO 2013.0247H Hearing Date: August 7, 2013 500 Sutter Street

- That the integrity of distinctive stylistic features and examples of skilled craftsmanship that characterize the building shall be preserved; and,
- That the proposed project meets the following *Secretary of the Interior's Standards for Rehabilitation*:

Standard 1: property shall be used for its historic purpose or be placed in a new use that requires minimal change to the defining characteristics of the building and its site and environment.

Standard 2: The historic character of a property shall be retained and preserved. The removal of historic materials or alteration of features and spaces that characterize a property shall be avoided.

Standard 4: Changes to a property that have acquired historic significance in their own right will be retained and preserved.

Standard 5: Distinctive features, finishes, and construction techniques or examples of fine craftsmanship that characterize a property will be preserved.

Standard 9: New additions, exterior alterations, or related new construction will not destroy historic materials and features that characterize the building. The new work will be differentiated from the old and will be compatible with the historic materials, features, size, scale and proportion, and massing to protect the integrity of the property and its environment

Standard 10: New additions and adjacent or related new construction shall be undertaken in such a manner that if removed in the future, the essential form and integrity of the historic property and its environment would be unimpaired.

For these reasons, the proposal overall, is appropriate for and consistent with the purposes of Article 11, meets the standards of Article 1111.6 of the Planning Code and complies with the *Secretary of the Interior's Standards for Rehabilitation*.

3. **General Plan Compliance.** The proposed Permit to Alter is, on balance, consistent with the following Objectives and Policies of the General Plan:

I. URBAN DESIGN ELEMENT

THE URBAN DESIGN ELEMENT CONCERNS THE PHYSICAL CHARACTER AND ORDER OF THE CITY, AND THE RELATIONSHIP BETWEEN PEOPLE AND THEIR ENVIRONMENT.

GOALS

The Urban Design Element is concerned both with development and with preservation. It is a concerted effort to recognize the positive attributes of the city, to enhance and conserve those attributes, and to improve the living environment where it is less than satisfactory. The Plan is a definition of quality, a definition based upon human needs.

OBJECTIVE 1

EMPHASIS OF THE CHARACTERISTIC PATTERN WHICH GIVES TO THE CITY AND ITS NEIGHBORHOODS AN IMAGE, A SENSE OF PURPOSE, AND A MEANS OF ORIENTATION.

POLICY 1.3

Motion No. XXXX CASE NO 2013.0247H Hearing Date: August 7, 2013 500 Sutter Street

Recognize that buildings, when seen together, produce a total effect that characterizes the city and its districts.

OBJECTIVE 2

CONSERVATION OF RESOURCES WHICH PROVIDE A SENSE OF NATURE, CONTINUITY WITH THE PAST, AND FREEDOM FROM OVERCROWDING.

POLICY 2.4

Preserve notable landmarks and areas of historic, architectural or aesthetic value, and promote the preservation of other buildings and features that provide continuity with past development.

POLICY 2.5

Use care in remodeling of older buildings, in order to enhance rather than weaken the original character of such buildings.

POLICY 2.7

Recognize and protect outstanding and unique areas that contribute in an extraordinary degree to San Francisco's visual form and character.

The goal of a Permit to Alter is to provide additional oversight for buildings and districts that are architecturally or culturally significant to the City in order to protect the qualities that are associated with that significance.

The proposed project qualifies for a Permit to Alter and therefore furthers these policies and objectives by maintaining and preserving the character-defining features of the subject property for the future enjoyment and education of San Francisco residents and visitors.

- 4. The proposed project is generally consistent with the eight General Plan priority policies set forth in Section 101.1 in that:
 - A) The existing neighborhood-serving retail uses will be preserved and enhanced and future opportunities for resident employment in and ownership of such businesses will be enhanced:

The proposed project will not have an impact on neighborhood serving retail uses.

B) The existing housing and neighborhood character will be conserved and protected in order to preserve the cultural and economic diversity of our neighborhoods:

The proposed project will strengthen neighborhood character by respecting the character-defining features of the building in conformance with the Secretary of the Interior's Standards

C) The City's supply of affordable housing will be preserved and enhanced:

The project will not affect the City's affordable housing supply.

D) The commuter traffic will not impede MUNI transit service or overburden our streets or

SAN FRANCISCO
PLANNING DEPARTMENT

Motion No. XXXX Hearing Date: August 7, 2013

neighborhood parking:

The proposed project will not result in commuter traffic impeding MUNI transit service or overburdening the streets or neighborhood parking. It will provide sufficient off-street parking for the proposed units.

E) A diverse economic base will be maintained by protecting our industrial and service sectors from displacement due to commercial office development. And future opportunities for resident employment and ownership in these sectors will be enhanced:

The proposed project is located on Market Street and will not have a direct impact on the displacement of industrial and service sectors.

F) The City will achieve the greatest possible preparedness to protect against injury and loss of life in an earthquake.

All construction will be executed in compliance with all applicable construction and safety measures.

G) That landmark and historic buildings will be preserved:

The proposed project is in conformance with Article 11 of the Planning Code and the Secretary of the Interior's Standards.

H) Parks and open space and their access to sunlight and vistas will be protected from development:

The proposed project will not impact the access to sunlight or vistas for the parks and open space.

5. For these reasons, the proposal overall, appears to meet the *Secretary of the Interior's Standards* and the provisions of Article 11 of the Planning Code regarding Major Alterations to Category II (Significant) buildings.

DECISION

That based upon the Record, the submissions by the Applicant, the staff of the Department and other interested parties, the oral testimony presented to this Commission at the public hearings, and all other written materials submitted by all parties, the Commission hereby **GRANTS a Permit to Alter** for the property located at Lot 004 in Assessor's Block 0284 for proposed work in conformance with the architectural submittal dated February 25, 2013 and labeled Exhibit A on file in the docket for Case No. 2013.0247H.

APPEAL AND EFFECTIVE DATE OF MOTION: The Commission's decision on a Permit to Alter shall be final unless appealed within thirty (30) days after the date of this Motion No. XXXX. Any appeal shall be made to the Board of Appeals, unless the proposed project requires Board of Supervisors approval or is appealed to the Board of Supervisors as a conditional use, in which case any appeal shall be made to the Board of Supervisors (see Charter Section 4.135). For further

Hearing Date: August 7, 2013

information, please contact the Board of Appeals in person at 1650 Mission Street, (Room 304) or call (415) 575-6880.

THIS IS NOT A PERMIT TO COMMENCE ANY WORK OR CHANGE OF OCCUPANCY UNLESS NO BUILDING PERMIT IS REQUIRED. PERMITS FROM THE DEPARTMENT OF BUILDING INSPECTION (and any other appropriate agencies) MUST BE SECURED BEFORE WORK IS STARTED OR OCCUPANCY IS CHANGED.

I hereby certify that the Historical Preservation Commission ADOPTED the foregoing Motion on August 7, 2013.

Jonas P. Ionin **Acting Commission Secretary**

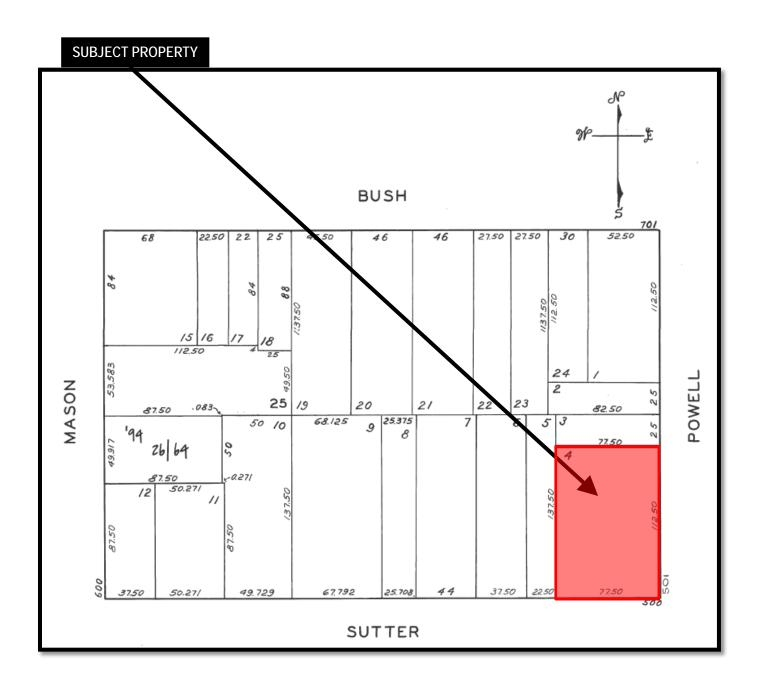
AYES:

NAYS:

ABSENT:

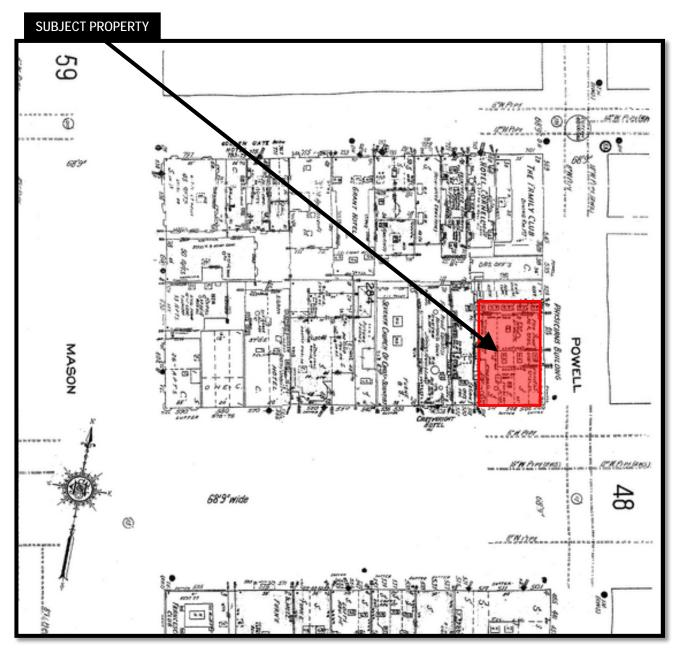
ADOPTED: August 7, 2013

Parcel Map





Sanborn Map*

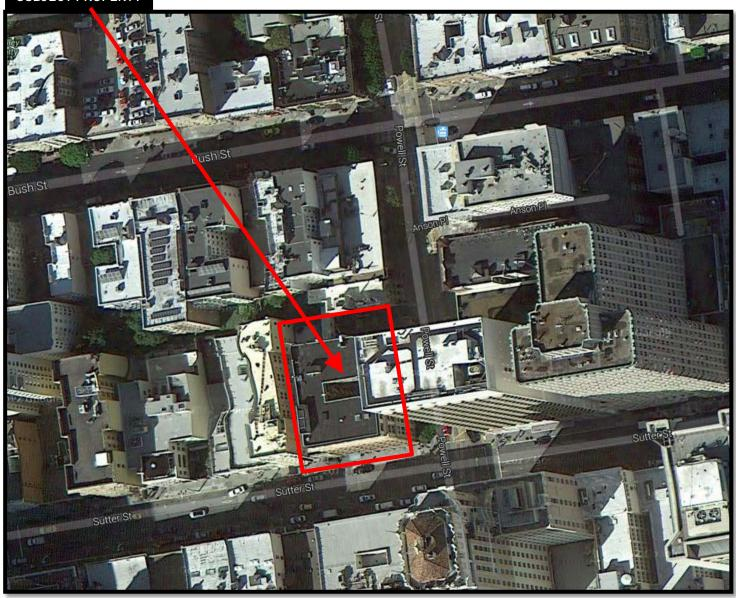


*The Sanborn Maps in San Francisco have not been updated since 1998, and this map may not accurately reflect existing conditions.

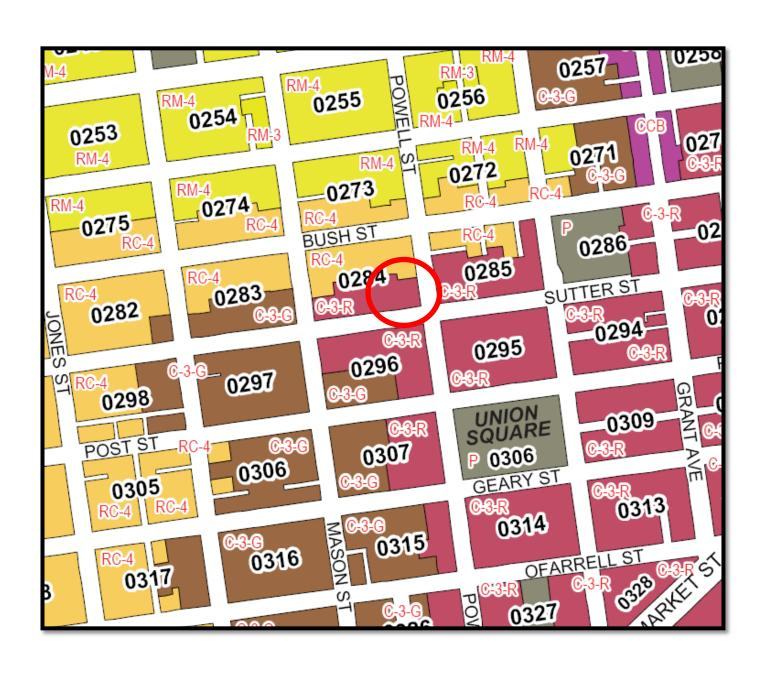


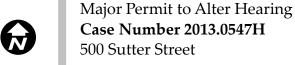
Aerial Photo

SUBJECT PROPERTY



Zoning Map





Site Photos

SUBJECT PROPERTY



Major Permit to Alter Hearing Case Number 2013.0547H 500 Sutter Street

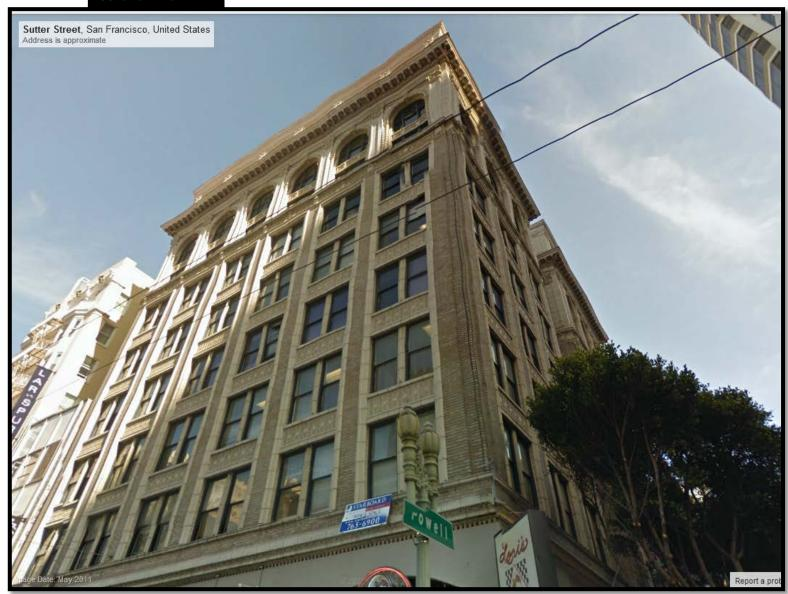
Site Photos



Major Permit to Alter Hearing Case Number 2013.0547H 500 Sutter Street

Site Photos

SUBJECT PROPERTY



Major Permit to Alter Hearing Case Number 2013.0547H 500 Sutter Street

Roof Top Window Washing Track System

500 Sutter Street

Planning - Major Permit To Alter

PROJECT INFORMATION

PROJECT DESCRIPTION

The project consists of installing a roof mounted powered davit carriage and track system for building maintenance and repairs. The work will include adding structure above the roof and mounting a steel track with davit carriage, extending perimeter columns above the existing roof and existing parapet height, extending the parapet to the height of the structure for concealment purposes. Due to the location of the existing columns, the upper edge of the mansard roof will be impacted by this work. Additionally, per OSHA requirements, a safety rail must be installed immediately behind the parapet.

ZONING INFORMATION

ASSESSOR BLOCK No. 0284

ASSESSOR LOT No. 0

ZONING: C-3-R

SPECIAL USE DISTRICT: NONE

BUILDING DATA:

YEAR BUILT: 1914 (9TH FLOOR ADDITION CIRCA 1920)

HEIGHT: 9 STORIES PLUS BASEMENT

HISTORIC DATA:

CONSERVATION DISTRICT:

KEARNY-MARKET-MASON-SUTTER

ARTICLE 11 CATEGORY:



RTO.1	ROOF / SITE PLAN
RTO.2	SOUTH ELEVATION
RTO.3	EAST ELEVATIONS
RTO.4	LIGHTWELL ELEVATION SOUTH
RTO.5	LIGHTWELL ELEVATION NORTH
RTO.6	NORTH ELEVATION
RTO.7	WEST ELEVATION
RTO.8	SECTION @ MANSARD
RTO.9	SECTION @ BRICK PARAPET
RTO.10	PROPOSED PARAPET DETAIL
RTO.11	PARAPET ELEVATION DETAIL
RTO.12	PROSPECTIVE VIEW A
RTO.13	PROSPECTIVE VIEW B

PROSPECTIVE VIEW C

PROSPECTIVE VIEW D

PROSPECTIVE VIEW E

PROSPECTIVE VIEW F

PROSPECTIVE VIEW G

ADDITIONAL PARAPET DETAILS

COVER SHEET

SHEET INDEX

RTO.0

RTO.14

RT0.15

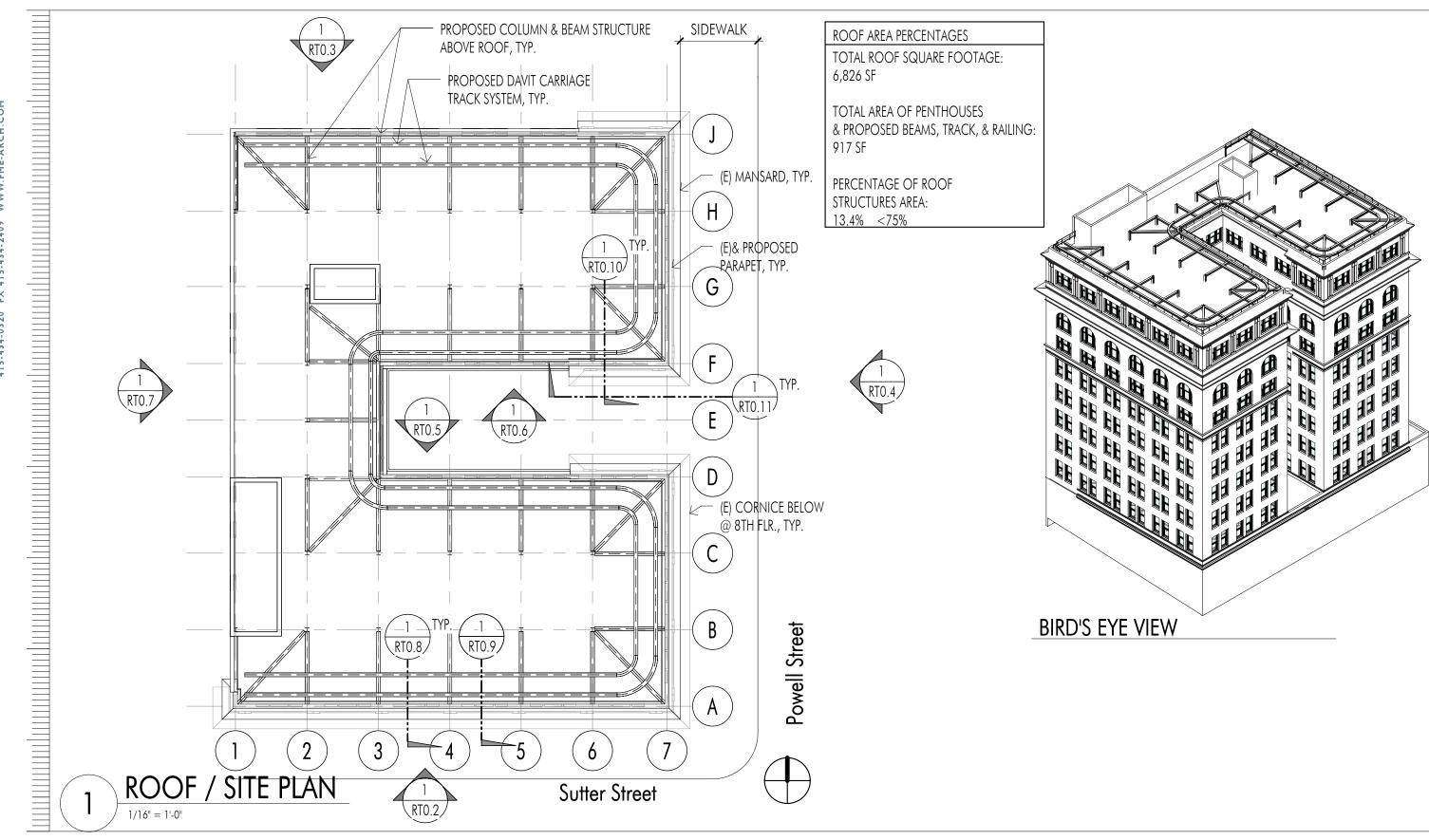
RT0.16

RTO.17

RT0.18

RTO.19





Roof Plan RT0.1

SHEET ISSUE

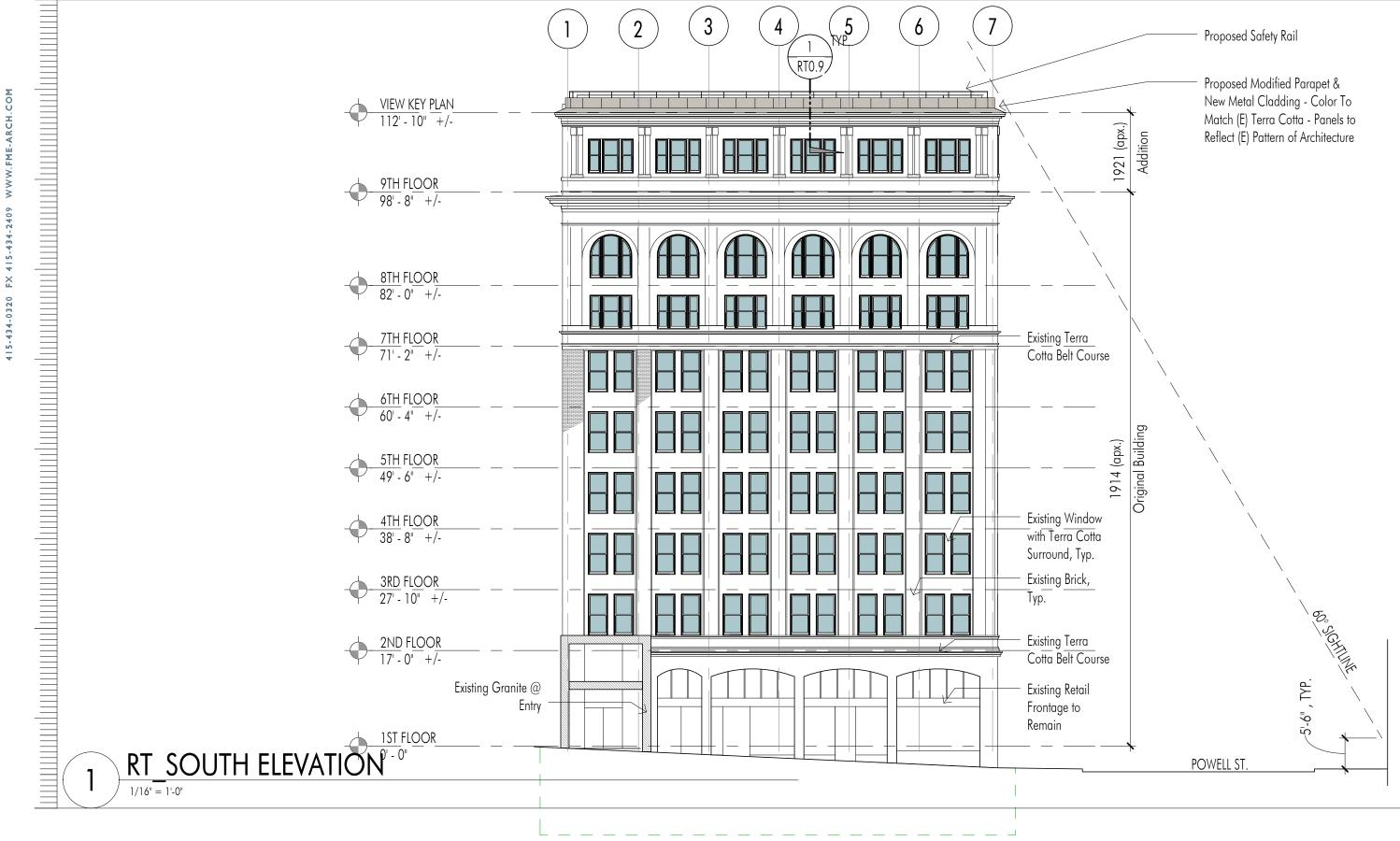
Response to Planning

DATE

Planning - Major Permit To Alter

6 March 2013 29 APR 2013





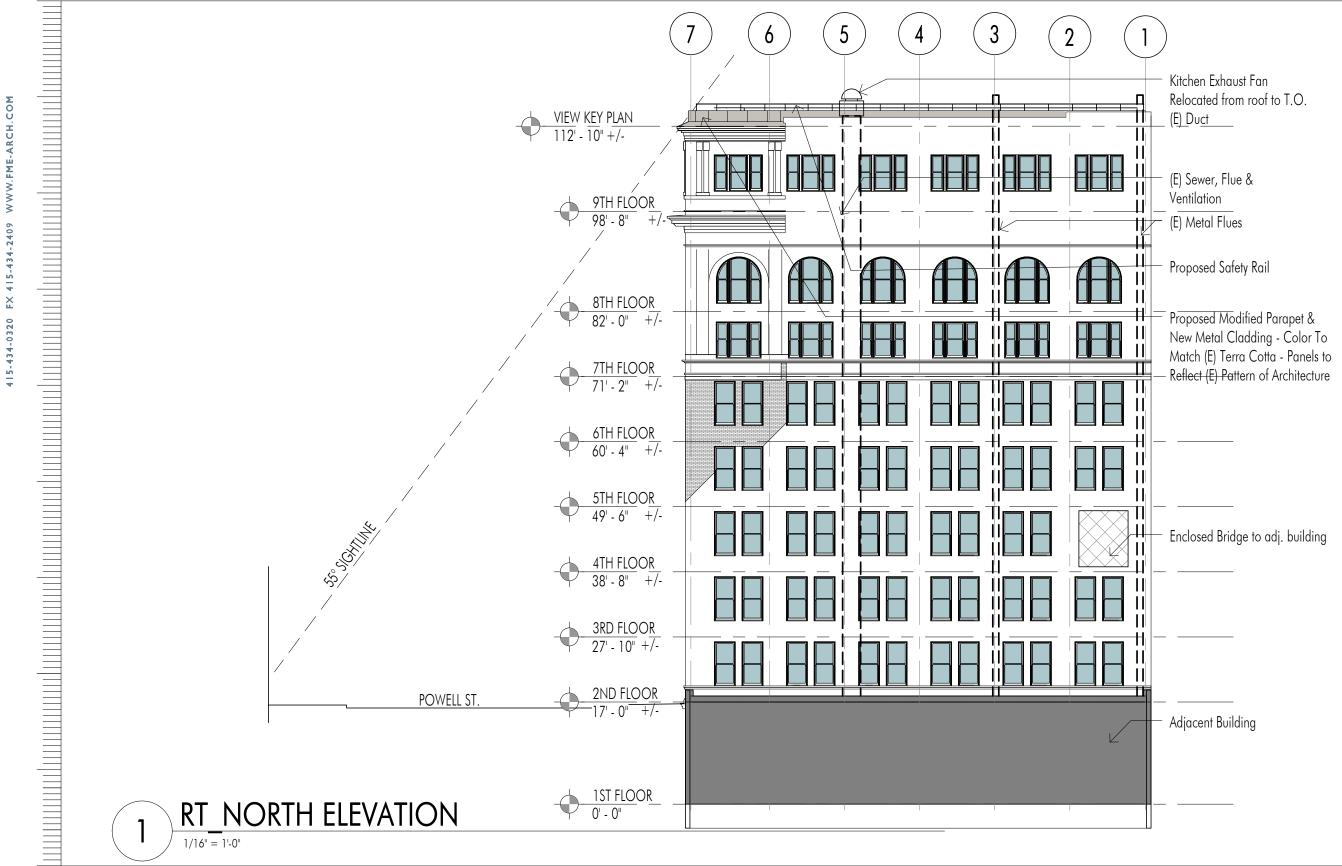
South Elevation RTO.2

SHEET ISSUE

DATE

ARCHITECTURE + DESIGN

500 MONTGOMERY STREET SAN FRANCISCO CA 94111-2579



North Elevation RTO.3

SHEET ISSUE

DATE 6 March 2013



East Elevation RTO.4

SHEET ISSUE
Planning - Major Permit To Alter

DATE 6 March 2013 F | M | E

ARCHITECTURE + DESIGN

500 MONTGOMERY STREET SAN FRANCISCO CA 94111-2579



Lightwell Elevation South RTO.5

DATE

6 March 2013



500 MONTGOMERY STREET SAN FRANCISCO CA 94111-2579



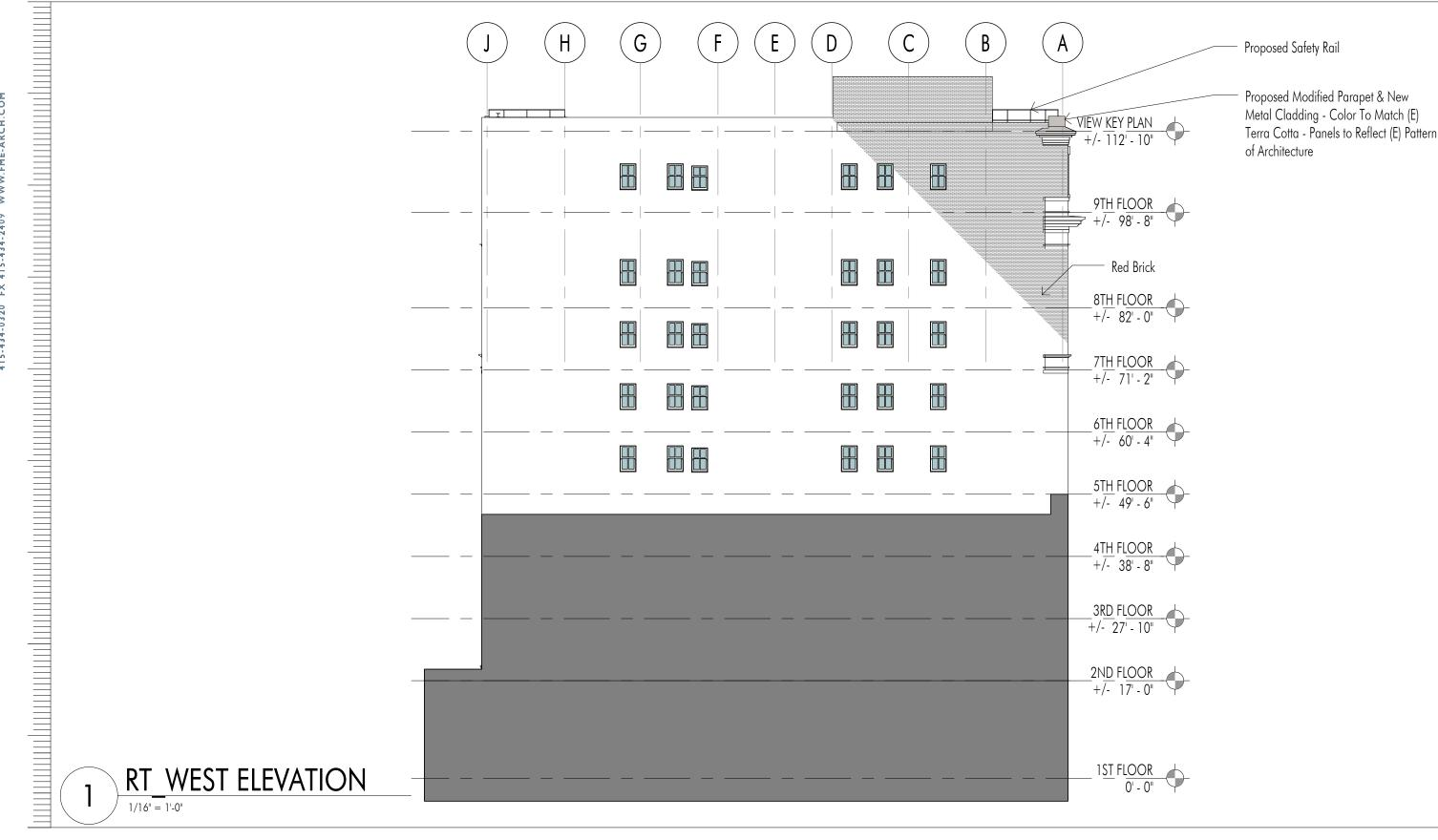
Lightwell Elevation North

SHEET ISSUE

DATE

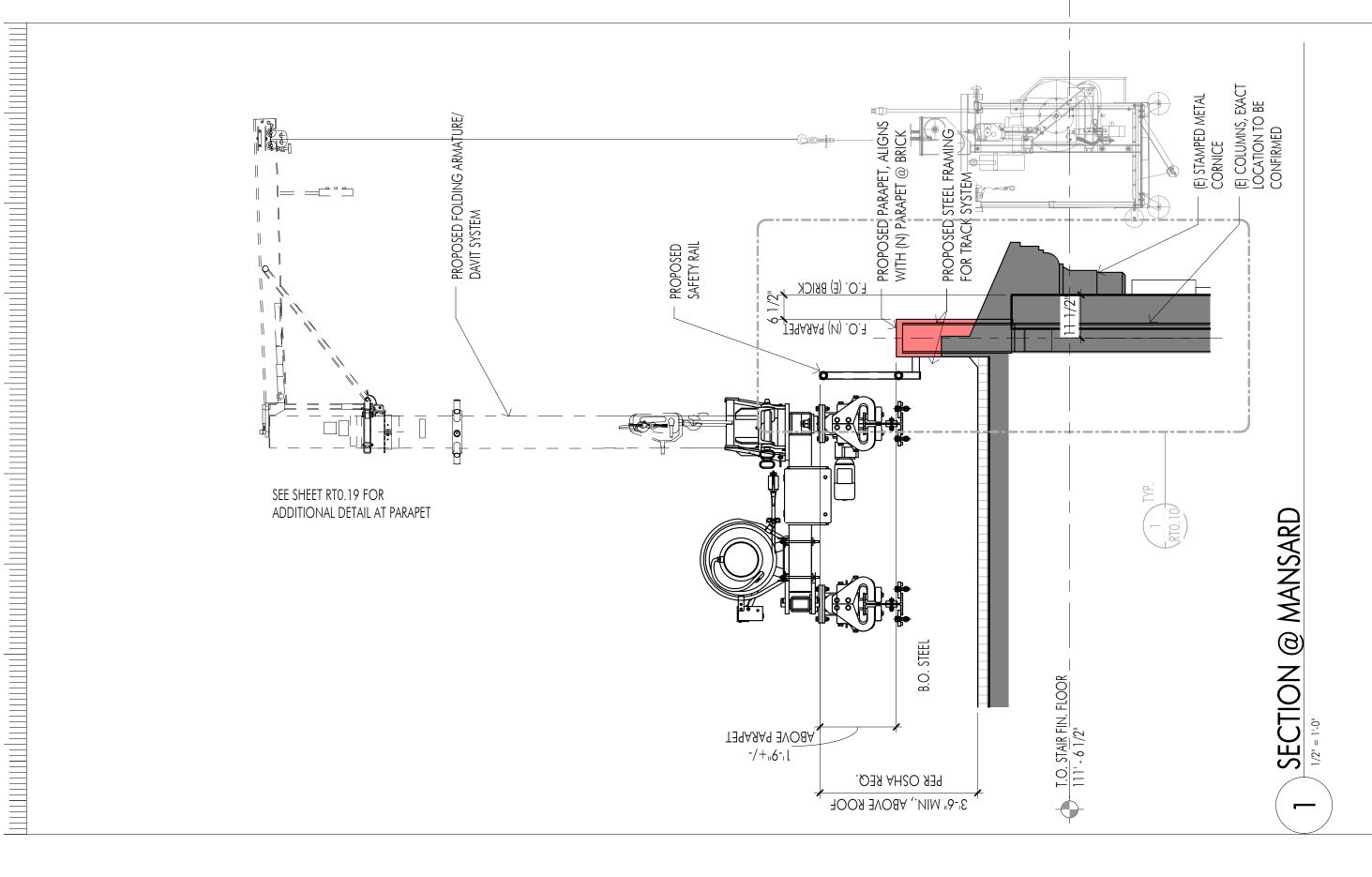
F | M | E

ARCHITECTURE + DESIGN



West ElevationSHEET ISSUEDATERT0.7Planning - Major Permit To Alter6 March 2013



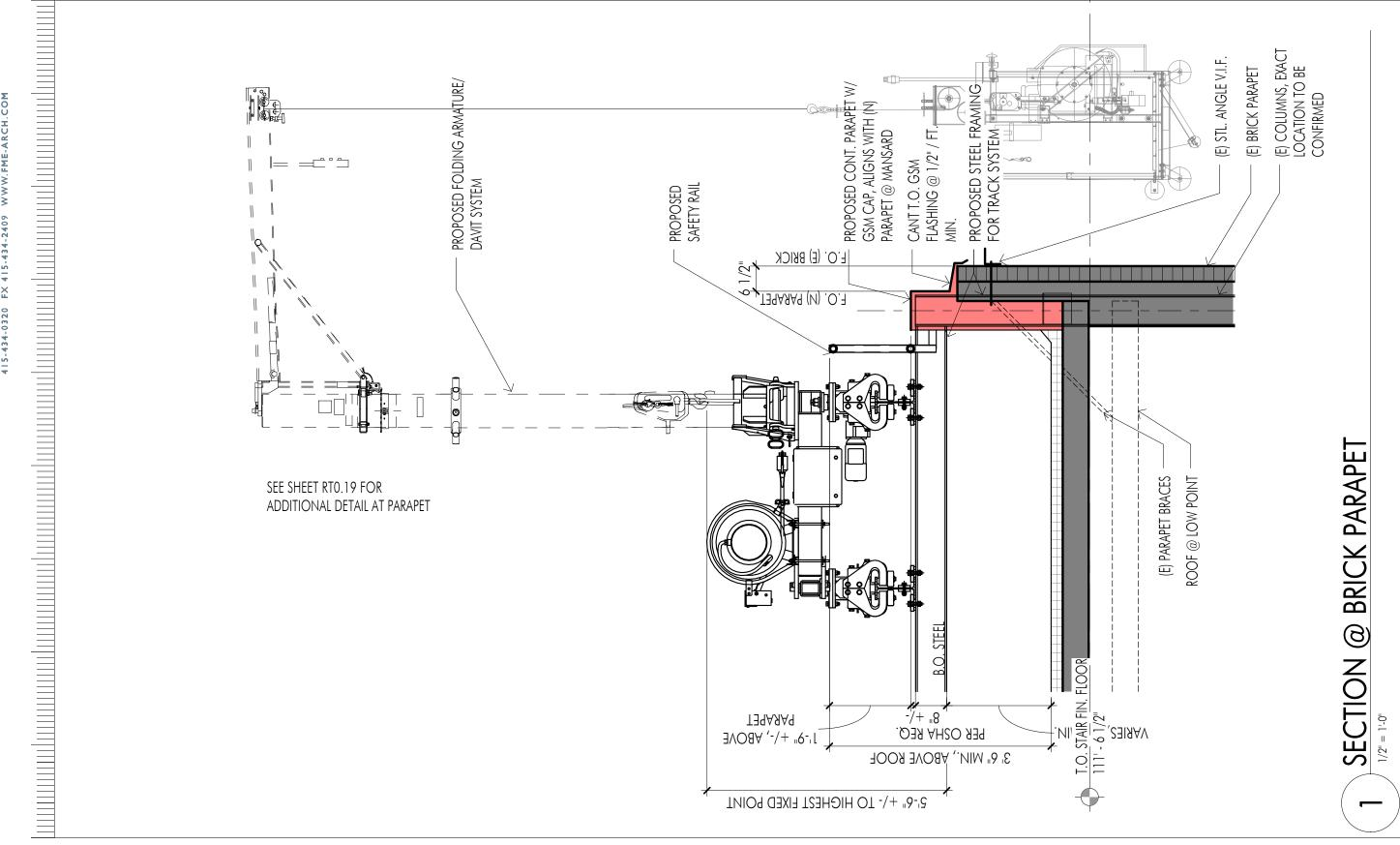


Section @ Mansard

SHEET ISSUE

DATE

ARCHITECTURE + DESIGN



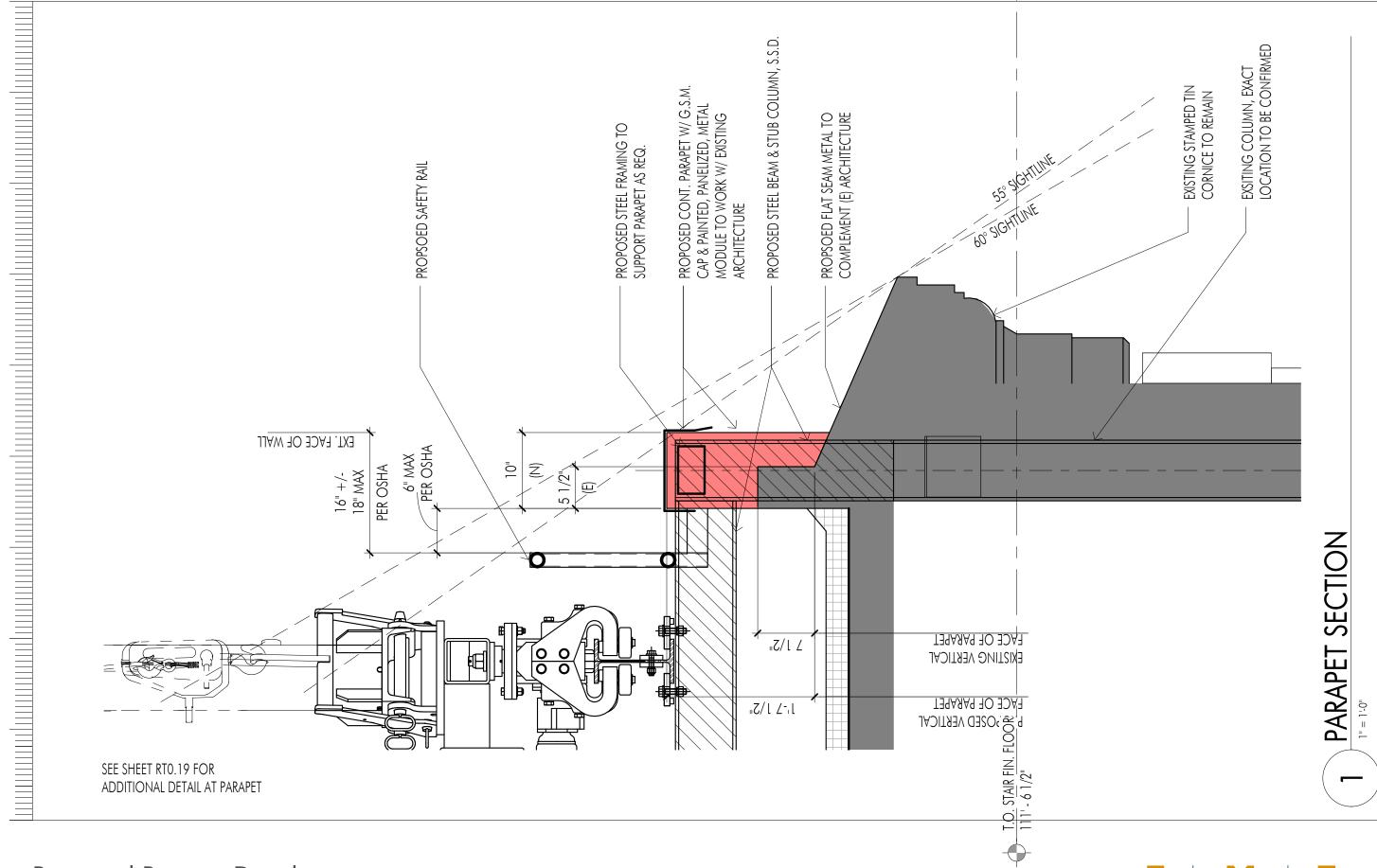
Section @ Brick Parapet

SHEET ISSUE

DATE

6 March 2013 29 APR 2013



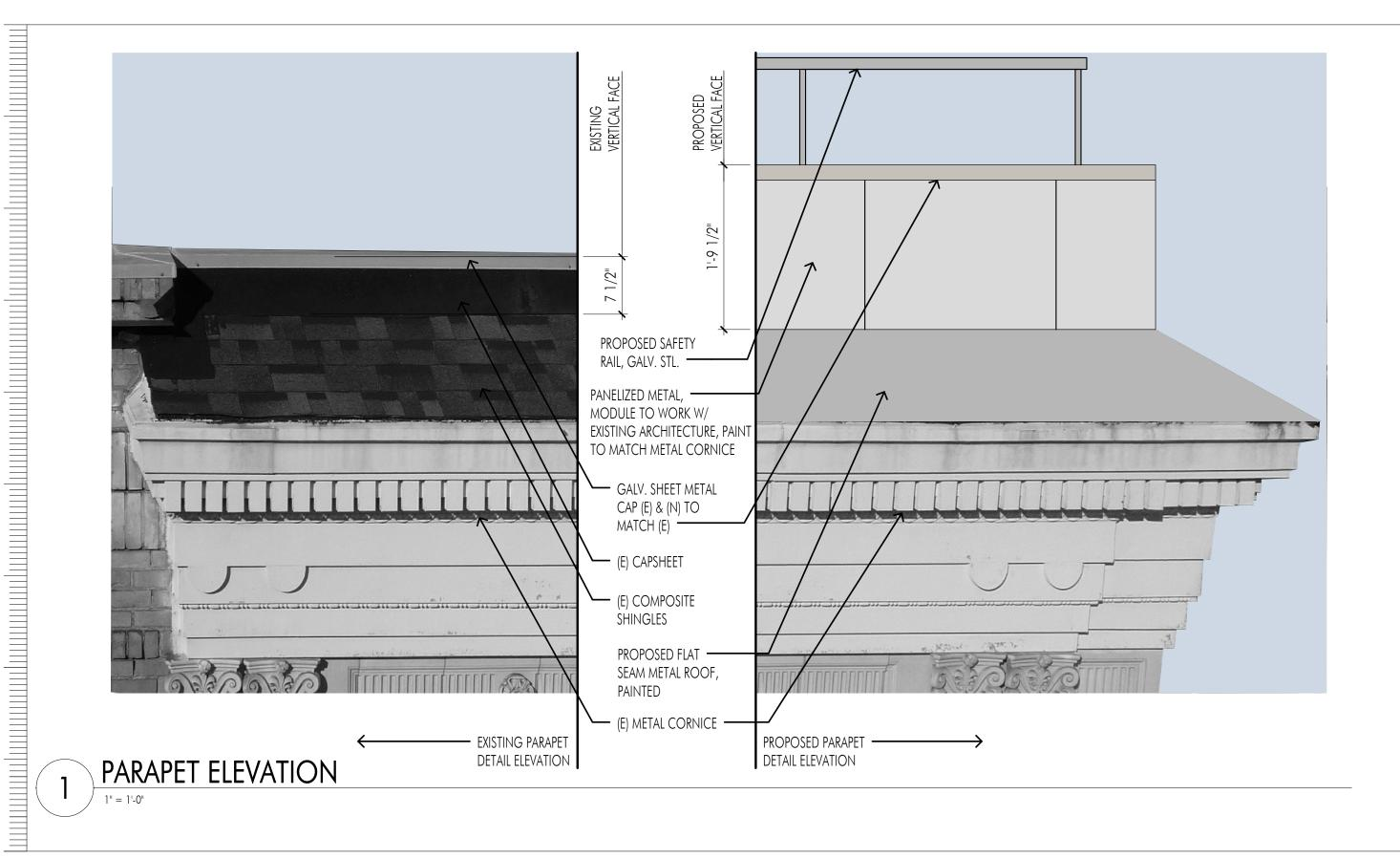


Proposed Parapet Detail

SHEET ISSUE
Planning - Major Permit To Alter

DATE 6 March 2013





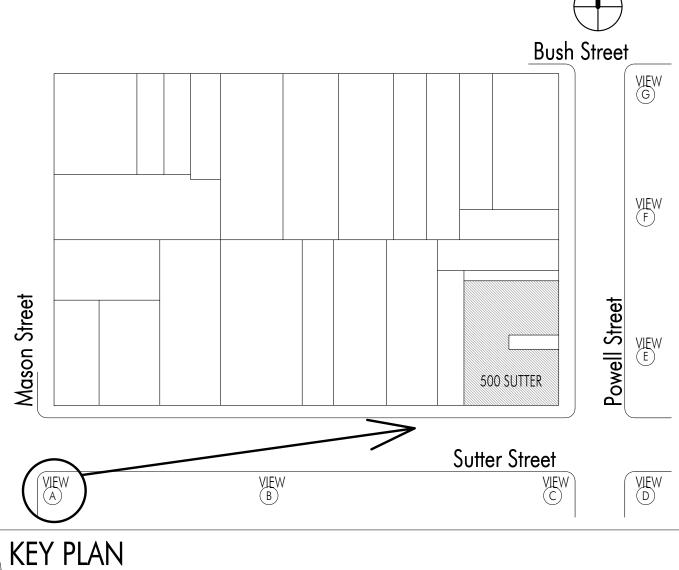
Parapet Elevation Detail

SHEET ISSUE
Planning - Major Permit To Alter

DATE 6 March 2013







Prospective View A RT0.12


SHEET ISSUE

DATE




Planning - Major Permit To Alter

6 March 2013



Bush Street Mason Street Powell Street 500 SUTTER Sutter Street VIEW VIEW VIEW



Prospective View B RT0.13

SHEET ISSUE Planning - Major Permit To Alter DATE

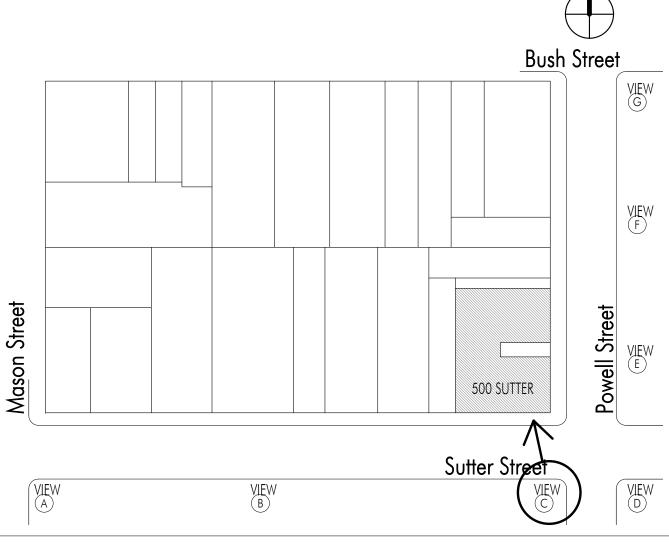
KEY PLAN

1" = 80'-0"



6 March 2013





Prospective View C

SHEET ISSUE


DATE



Planning - Major Permit To Alter

6 March 2013

KEY PLAN




Prospective View D

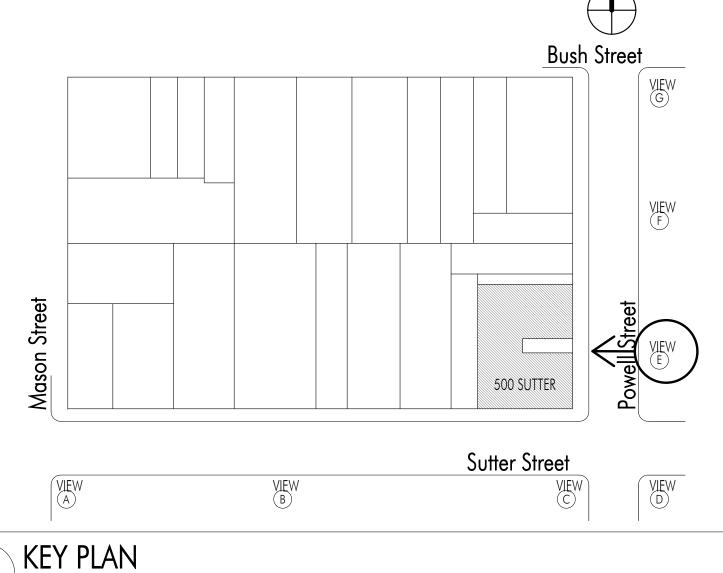
SHEET ISSUE
Planning - Major Permit To Alter

DATE

6 March 2013







Prospective View E

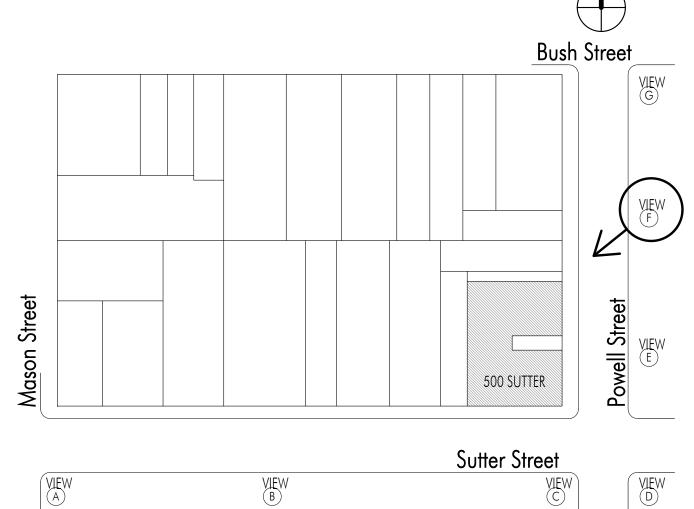
SHEET ISSUE

DATE

6 March 2013







KEY PLAN

1" = 80'-0"

Prospective View F

SHEET ISSUE

DATE







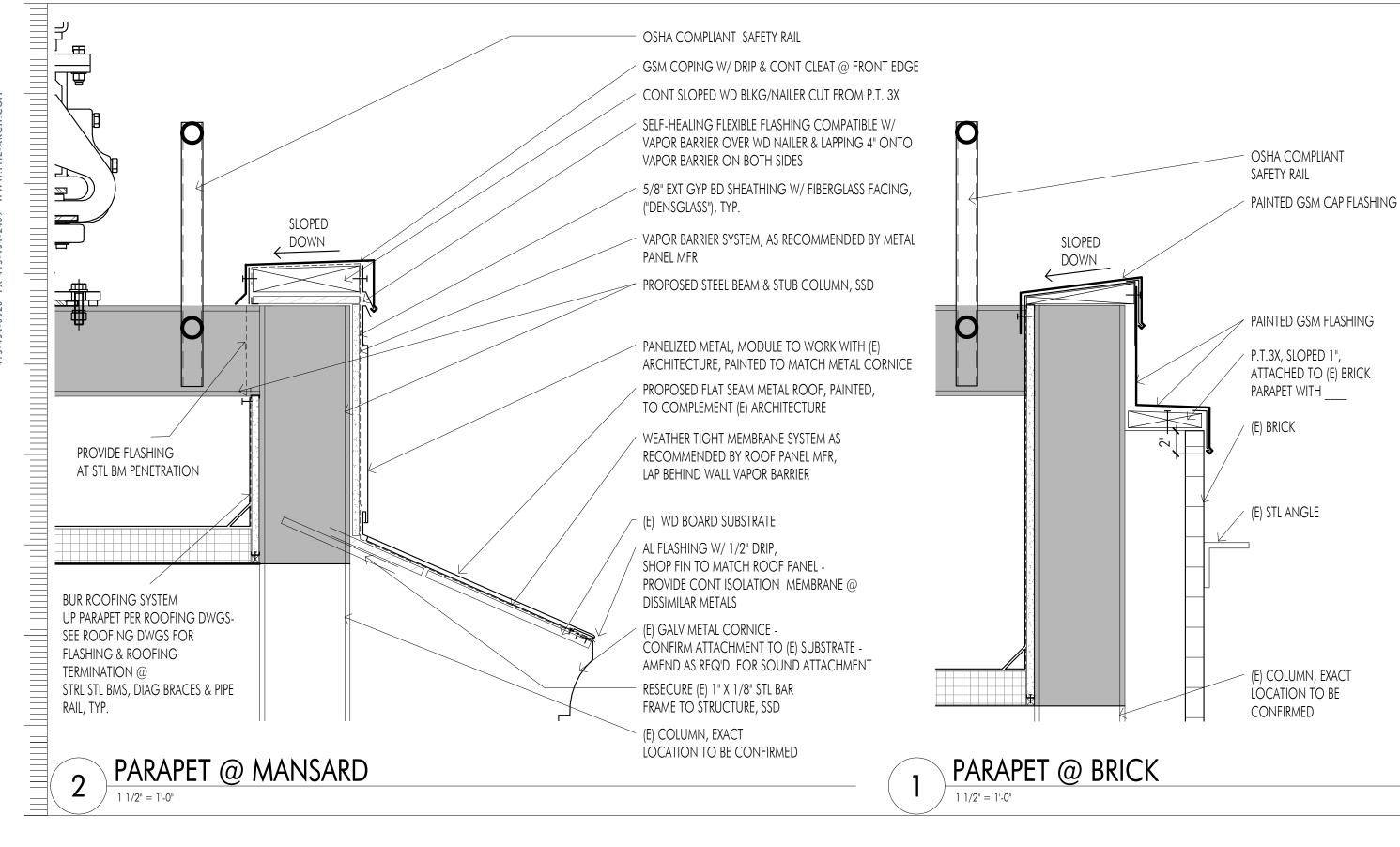
KEY PLAN 1" = 80'-0"

Prospective View G

SHEET ISSUE

DATE

E **ARCHITECTURE + DESIGN**





SHEET ISSUE

DATE

